







Freestanding Outdoor & Indoor Showers (for models: 509, 511, 515)

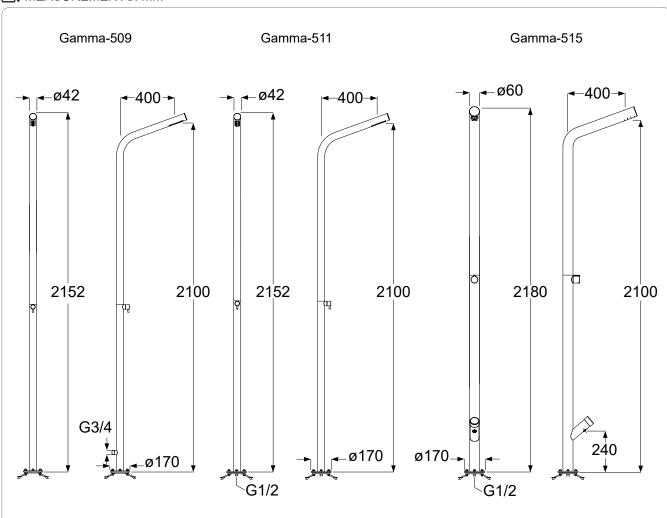
Installation & Care Manual Europe / International



## Freestanding Outdoor & Indoor Showers (for models: 509, 511, 515)

### **PARTS LIST**

## ☐ MEASUREMENTS: mm



#### **SPECIFICATIONS**

Recommended operational pressure	.1-5 bar
Maximum test pressure	16 bar
Maximum hot water temperature	70 °C
Recommended temperature	50-60 °C
Pressure difference between hot and cold water	max. 1,5 bar

#### **IMPORTANT NOTE**

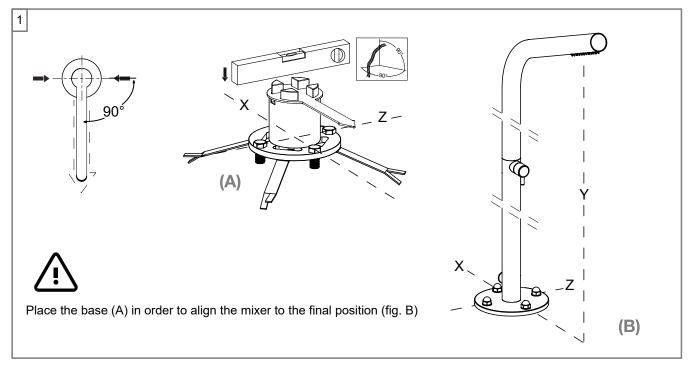
- Installation to be performed by qualified personnel

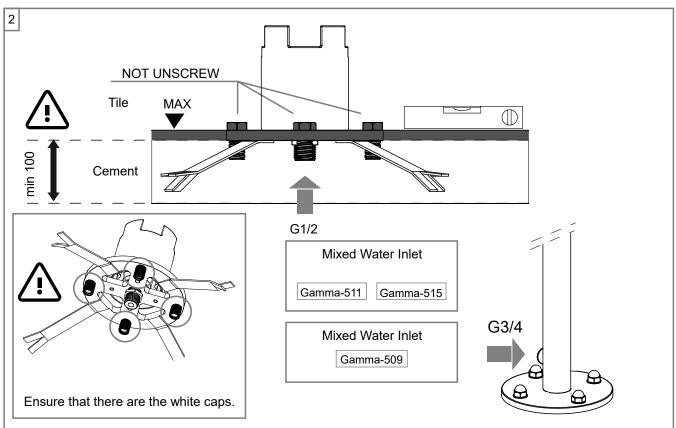
- Before connecting to mains, bleed the pipes to avoid damage.



Freestanding Outdoor & Indoor Showers (for models: 509, 511, 515)

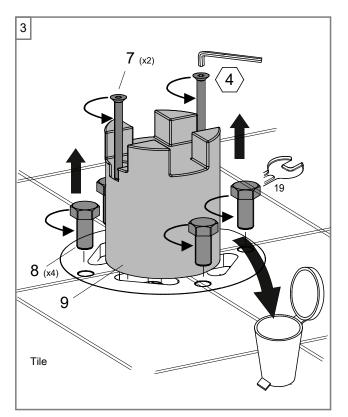
## **INSTALLATION SEQUENCE**

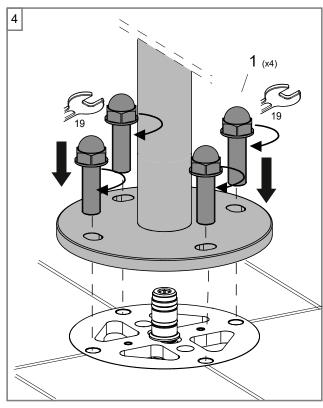


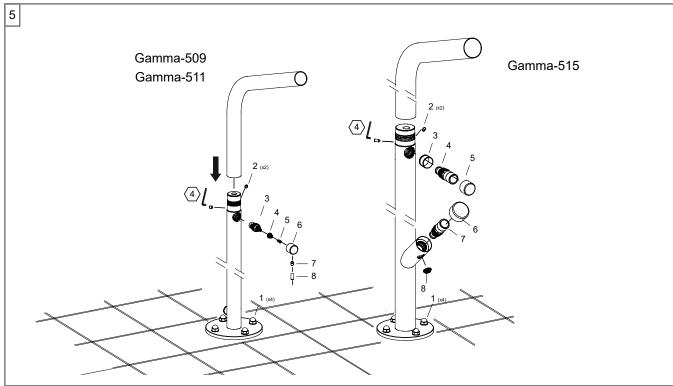


Freestanding Outdoor & Indoor Showers (for models: 509, 511, 515)

## **INSTALLATION SEQUENCE**





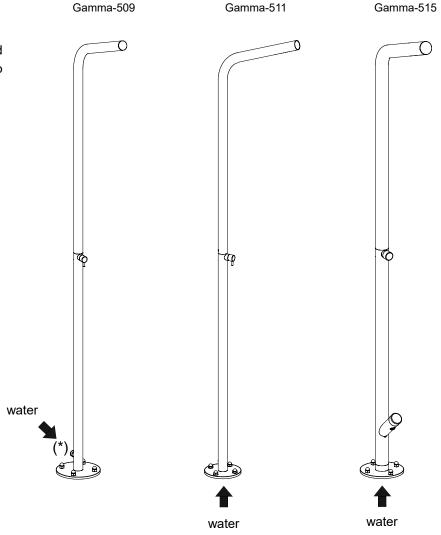


# Gamma Series Freestanding Outdoor & Indoor Showers

(for models: 509, 511, 515)

#### **INSTALLATION SEQUENCE**

Use liquid or soap-based products to clean surfaces.Do not use acid products or rough cloths under any circumstances. Surfaces should only be cleaned with a soft cloth and water or with delicate cleaning products. Do not use abrasives, acids, alcohol or antilimestone products. The use of inadequate cleaning products can damage surfaces. Such damage is not covered by warranty.





(\*)

G3/4

#### **CAUTION**

In winter it is recommended to close the system and empty the excess water following the procedure below:

- 1.Close the system
- 2. Open the control handle
- 3. Unscrew the plugs at the base
- 4. To reactivate proceed in reverse order

